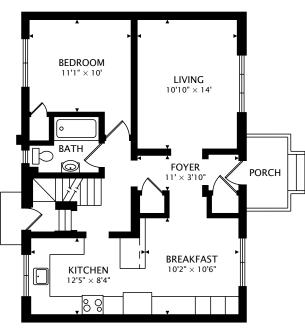
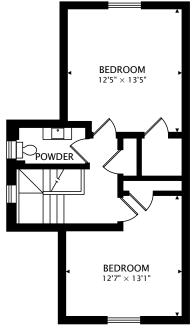
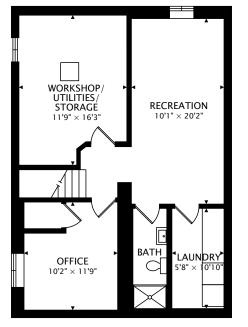
10 ASHBOURNE DRIVE TORONTO, ON



MAIN 821 sq ft



SECOND 516 sq ft



LOWER 807 sq ft BELOW GRADE

TOTAL 1336 sq ft + 807 sq ft BELOW GRADE

L

12 ft CAPTURED ON: 21 MAR 2024 DIMENSIONS, AREAS, LAYOUTS AND DETAILS ARE APPROXIMATE AND SHOULD BE CONSIDERED ILLUSTRATIVE ONLY.